EDGE Automation Switch Series:

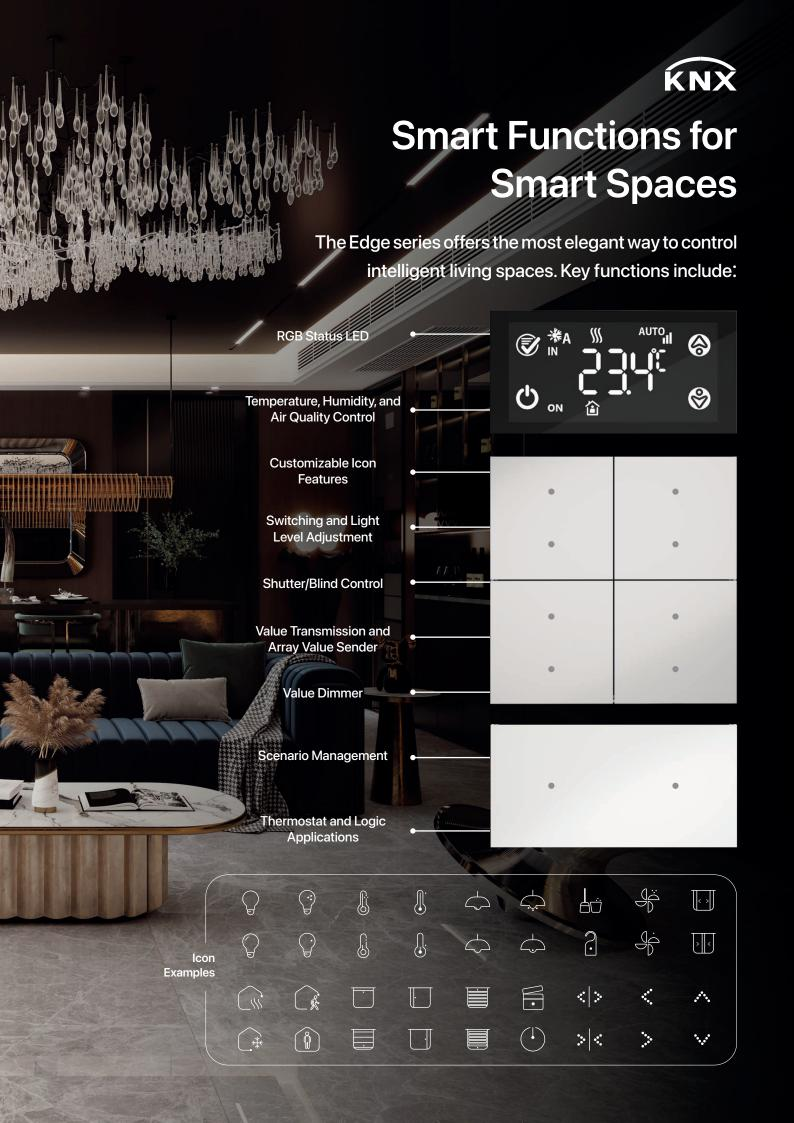
Sharper Technology, Smarter Living











Step Into the Future with Edge

21°c

Extensive Thermostat Features



Frameless
Design

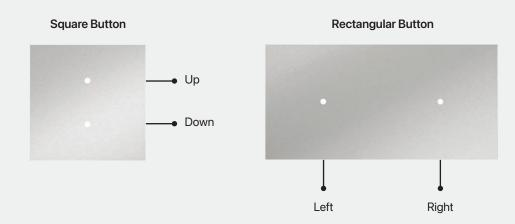
Perfectly designed for today's fast-paced and dynamic living spaces, the Edge Automation Switch Series embodies modern luxury and technological innovation. With its modular and multifunctional design, Edge seamlessly combines aesthetics and functionality, delivering a truly user-centric experience.

The Edge Automation Switch Series is more than just a switch; it's a lifestyle. With intelligent, aesthetic, and flexible solutions, Edge meets the needs of today while setting new standards for the future of smart living spaces.




Freedom Through Modularity

Every detail is crafted to prioritize adaptability for modern living. Models offering 1 to 8 buttons support up to 16 functions, creating a fully customizable experience. Square buttons operate up/down, while rectangular buttons operate left/right. The series includes three different sizes: 80×80 mm, 80×120 mm, and 80×160 mm.









80 x 80 mm 80 x 120 mm 80 x 160 mm

With Edge, Take Control and Design the Future

Original Size



Thermostat Features

Edge thermostat creates comfortable living space with ease by providing highly stable PID temperature control, flexible fan coil control and having built-in temperature, humidity and air quality sensors.

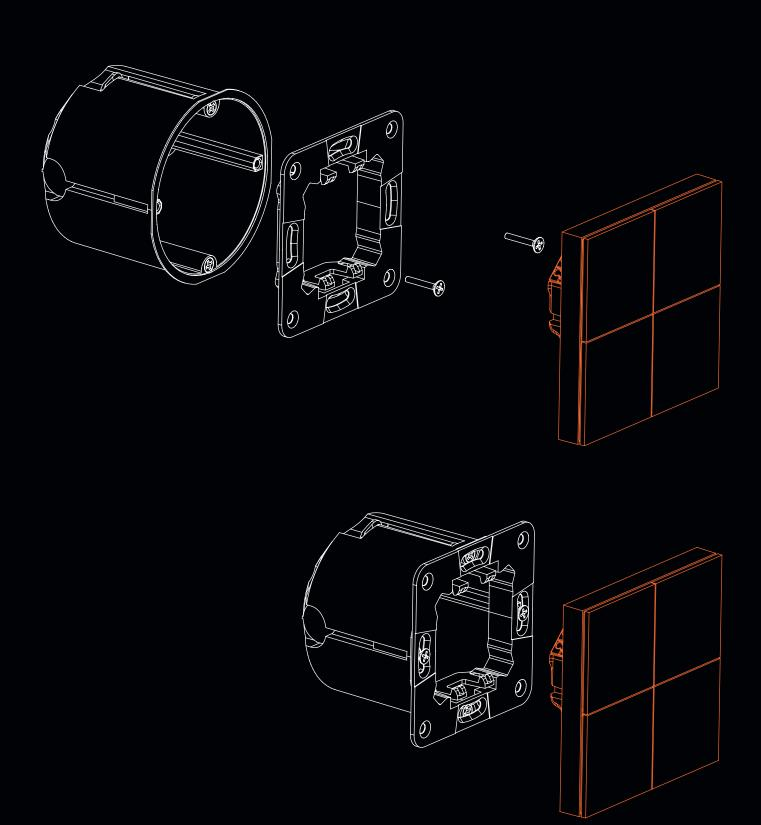


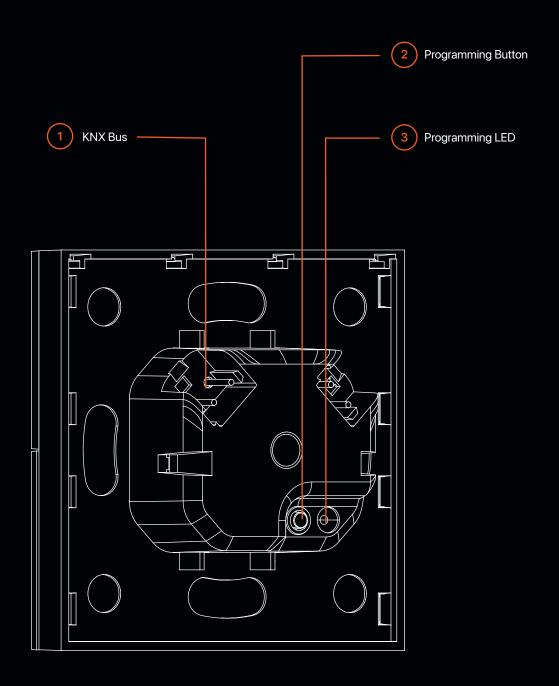
- Precise and stable PID temperature control
- Highly customizable thermostat information display
- Flexible control for fan coils, heating and cooling
- Built-in temperature, humidity and air quality sensors

Mounting

It is done by snapping onto the adapter attached to the screw holes in the standard case (60 mm diameter).

Warning: The assembly, installation and commissioning of the device must be carried out only by authorized persons and in accordance with the instructions. Unauthorized assembly may damage the device.








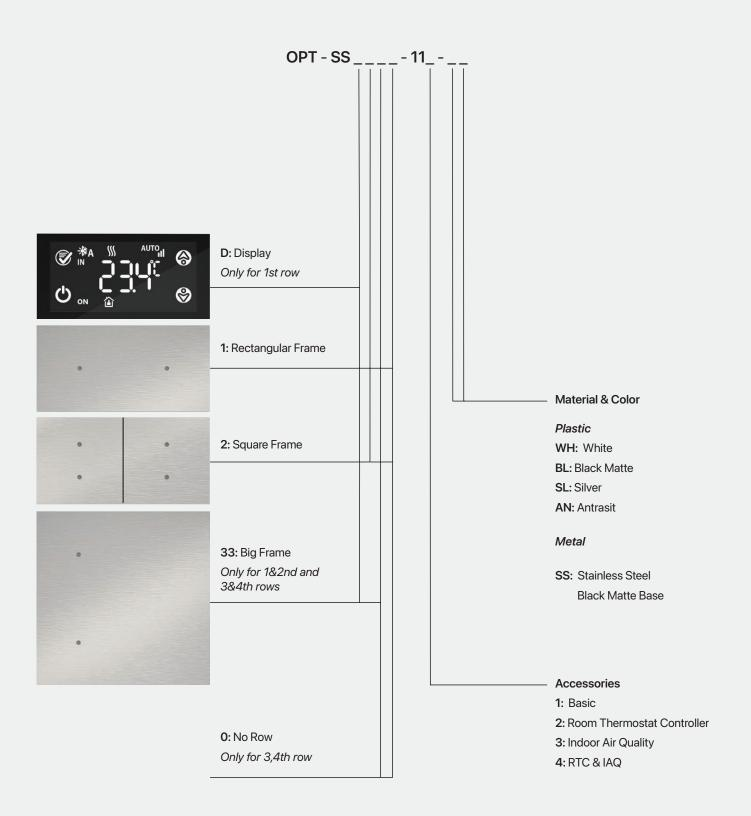
Innovation and Flexibility in Design

The Edge series comes with both screen and non-screen options, catering to minimalist and tech-savvy needs alike. Available in **white**, **black**, **grey**, **and anthracite grey**; **also in metal and touch button** options it is designed to blend seamlessly into any living space.





Switch Sensor / Codes




Standart Structure /

Display and Without Display



SS1100 2 Gang 4 Buttons



SS2220 6 Gang 12 Buttons



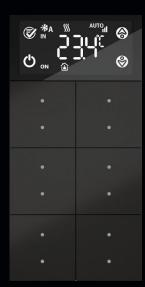
SS2222 8 Gang 16 Buttons



SSD200 2 Gang 4 Buttons with Display



SSD220 4 Gang 8 Buttons with Display



SSD222 6 Gang 12 Buttons with Display



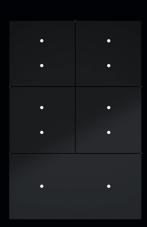
Mixed Structure /

Display and Without Display


Production per order.



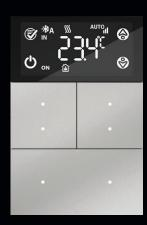
SS2100 3 Gang 6 Buttons



SS2210 5 Gang 10 Buttons




SS2221 7 Gang 14 Buttons



SSD210 3 Gang 6 Buttons with Display



SSD120 3 Gang 6 Buttons with Display



SSD221 5 Gang 10 Buttons with Display







